

# RateView

CRISIL's outlook on near-term interest rates

October 2024



Research



### **Contents**

September skid	3
Factors influencing the outlook	4
September at a glance	6

#### **Analytical contacts**

#### Sourabh Prakash

Manager, Fixed Income Research sourabh.prakash@crisil.com

#### With contributions from

Sumalatha Shetty and Chirag Baisani

#### Dharmakirti Joshi

Chief Economist, CRISIL Ltd dharmakirti.joshi@crisil.com

#### Dipti Deshpande

Principal Economist, CRISIL Ltd dipti.deshpande@crisil.com

#### Pankhuri Tandon

Senior Economist, CRISIL Ltd pankhuri.tandon@crisil.com

#### Media contacts

#### Sanjay Lawrence

Assistant Manager
Marketing & Communication
M: +918983321061
sanjay.lawrence@crisil.com

#### Roma Gurnani

Media Relations
M: +91 70662 92142
roma.gurnani@ext-crisil.com



### September skid

The yield on the 10-year benchmark government security (G-sec; 7.10% GS 2034) opened September at 6.88% and closed at 6.75%, down 11 basis points (bps) from its August close of 6.86% and within CRISIL's forecast range of 6.75-6.85%.

The 10-year benchmark G-sec yield traded in a narrow range in the second week, ahead of the domestic Consumer Price Index (CPI) inflation print. A reduction in Treasury bill (T-bill) supply, combined with better weekly cut-offs, boosted market sentiments and increased trading volumes. Consequently, the yield on the 10-year benchmark G-sec fell below 6.80% for the first time since March 2022, closing the week at 6.79%.

During the third week, the 10-year benchmark G-sec yield traded flattish, though softening slightly due to a decline in UST yields. The Federal Open Market Committee (FOMC) lowered the federal funds rate by 50 bps to a range of 4.75-5%, marking the first cut in four years and signalling further easing before year-end. The US Federal Reserve (Fed) projects additional rate cuts of 50 bps in 2024 and 100 bps in 2025, according to its updated dot plot. However, the futures market expects a rate cut of 75 bps in 2024, with a toss-up between a 25 and 50 bps cut in November. The European Central Bank also reduced rates by 25 bps, underscoring the global trend of monetary policy easing. Profittaking and short bets led the 10-year benchmark G-sec to close the week at 6.76%.

In the last week, the 10-year benchmark G-sec traded in a narrow range, starting at 6.77%. Market sentiment remained upbeat due to optimism about the cut in gross borrowing amount. On September 26, the government announced plans to raise Rs 6.61 lakh crore in the second half of this fiscal through issuance of dated securities, including sovereign green bonds worth Rs 20,000 crore. This accounts for 47.2% of the total gross market borrowing target of Rs 14.01 lakh crore for the full fiscal, in line with expectations. To manage short-term funding needs, the government also plans to issue T-bills worth Rs 2,47,000 crore in the third quarter. The 10-year benchmark G-sec ended the month at 6.75%.

### CRISIL's outlook

#### On interest rates

Benchmark	September 30, 2024 (A)		December 30, 2024 (P)
10-year G-sec	6.75%	6.68% -	6.63% -
yield*		6.78%	6.73%
10-year SDL	7.09%	7.04% -	6.99% -
yield		7.14%	7.09%
10-year corporate bond yield	7.22%	7.13% - 7.23%	7.09% - 7.19%

A: Actual; P: Projected; SDL: State development loan Source: CRISIL MI&A Research

#### One-month view

In October, domestic G-sec yields are likely to remain stable due to the RBI's changed policy stance and domestic inflows into the debt market. However, they may be impacted by crude oil price movements and geopolitical uncertainties.

#### Three-month view

The 10-year benchmark G-sec yield is likely to be impacted by global oil prices, capital flows, UST yields, geopolitical uncertainties, foreign portfolio investor (FPI) flows, and policy decisions of the RBI's MPC and the FOMC.

#### Framework for the outlook

CRISIL provides its outlook on key benchmark rates for different debt classes — 10-year G-secs, state development loans (SDLs) and corporate bonds (CBs) — based on statistical models and inputs from in-house experts. We also incorporate our views on policy expectations, the macroeconomic outlook, key events (local and global) and market factors (liquidity and demand/supply).

Note: All yields are volume-weighted averages during the last trading hour of that day



### Factors influencing the outlook

Economic parameter	Our view	Impact on yields	
GDP growth	<ul> <li>We expect real GDP growth to moderate to 6.8% this fiscal from 8.2% last fiscal.</li> <li>High interest rates and lower fiscal impulse (from a reduction in the fiscal deficit) will weigh on growth. But growth will become more balanced as the last fiscal's laggards — agriculture and private consumption — are poised to rise. High rural demand and easing food inflation are expected to lift consumption.</li> <li>Real GDP growth moderated to 6.7% on-year in the first quarter of this fiscal from 7.8% in the previous quarter.</li> </ul>		
CPI inflation	<ul> <li>We expect CPI inflation to soften to 4.5% this fiscal from 5.4% last fiscal.</li> <li>Given the improved agricultural outlook for this fiscal, we expect food inflation to soften. The southwest monsoon was above average this fiscal, at 108% of its long period average. Non-food inflation could see a statistical uptick but is expected to remain soft overall on the back of benign commodity prices. However, the recent rise in international food, crude, food and metal prices remains monitorable.</li> <li>CPI inflation inched up to 3.7% in August from 3.6% in July.</li> </ul>	1	
RBI's monetary policy	<ul> <li>We expect the RBI's MPC to cut the repo rate by 25 bps in December, given easing food inflation and benign non-food inflation.</li> <li>Rate cuts by major global central banks, particularly the US Fed, have given the RBI space to ease its policy. That said, the RBI will monitor risks from geopolitical uncertainties and international commodity price movements before initiating a rate cut.</li> <li>The MPC kept the policy rates unchanged in its October meeting. However, it changed the policy stance to 'neutral' from 'withdrawal of accommodation'.</li> </ul>	1	
Fiscal health	<ul> <li>The Union Budget has targeted a reduction in the centre's fiscal deficit to 4.9% of gross domestic product (GDP) this fiscal from 5.6% of GDP last fiscal.</li> <li>In the first five months of this fiscal, the centre's fiscal deficit stood at 27% of the budget target, compared with 36% in the same period last year. Capital expenditure as a proportion of the budget target is lower than last fiscal.</li> <li>Gross market borrowing is estimated at Rs 14 lakh crore this fiscal, down 9.2% on-year. The government plans to borrow 47.2% of the budgeted borrowings in the second half of this fiscal.</li> </ul>	•	
Crude oil prices	<ul> <li>We expect crude oil prices to average \$80-\$85 per barrel this fiscal, compared with \$83 per barrel last fiscal.</li> <li>Brent crude oil prices averaged \$74.3 per barrel in September, down 8.1% on-month and 21% on-year.</li> </ul>		

<sup>1</sup>Provisional estimate

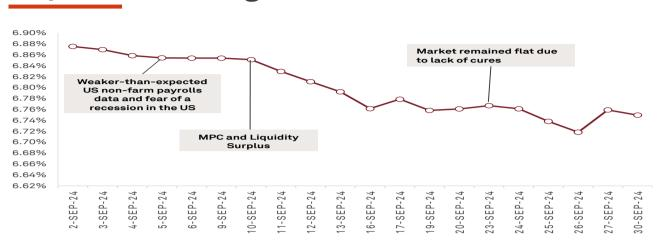


Economic parameter	Our view	Impact on yields
Current account balance	<ul> <li>We expect the current account deficit (CAD) to average 1.0% of GDP this fiscal, compared with 0.7% of GDP last fiscal.</li> <li>This fiscal, higher imports, driven by an uptick in consumption demand, is expected to widen the trade deficit and put pressure on CAD. That said, healthy services trade surplus and remittances would help keep CAD in check.</li> <li>India's current account recorded a deficit of 1.1% of GDP in the first quarter of this fiscal, compared with a surplus of 0.5% of GDP in the previous quarter.</li> </ul>	$\leftrightarrow$
US Fed's stance	<ul> <li>S&amp;P Global expects the US Fed to cut rates by another 50 bps in 2024 and 125 bps in 2025.</li> <li>The US Fed cut its policy rate by 50 bps to 4.75-5.0% in September, marking the first rate cut since February 2020.</li> </ul>	1
Liquidity indicators i) Demand and supply	<ul> <li>Supply: <ul> <li>The Government of India dated securities calendar for H2-FY25 gross borrowing was pegged at Rs 6,61,000 crore, lower than the calendar for H1-FY25 (Rs 7,50,000 crore).</li> <li>For September, the actual SDL borrowing was Rs 82,243 crore, compared with the budgeted borrowing of Rs 95,332 crore.</li> <li>The SDL Q3-FY25 calendar was announced at Rs 82,858 crore, higher than the Q3-FY24 calendar.</li> <li>Demand</li> <li>Demand for longer-tenure G-secs and SDLs from insurance and pension players has increased constantly.</li> <li>Demand for lower-tenure SDLs increased due to the cancellation of the T-bill auction for two consecutive weeks</li> </ul> </li> <li>Demand for longer-tenure G-secs and SDLs from insurance and pension players has increased constantly.</li> <li>Demand for lower-tenure SDLs increased due to the cancellation of the T-bill auction for two consecutive weeks</li> </ul>	<b>*</b>
ii) Call rates/ liquidity adjustment facility	In line with July and August 2024, liquidity in the Indian banking system remained in surplus for most of September. Consequently, the weighted average overnight money market rates consistently traded close to the RBI's reporate of 6.50% during the first half of the month. A series of variable rate reverse repo auctions to absorb excess liquidity, along with quarterly advance tax payments and monthly Goods and Services Tax outflows, briefly pushed liquidity levels into deficit territory during the latter half of the month. However, as the month drew to a close, the RBI's variable rate repo auction helped restore surplus liquidity, bringing the interbank weighted average call rate for September back in line with the reporate, at 6.54%.	1

Research



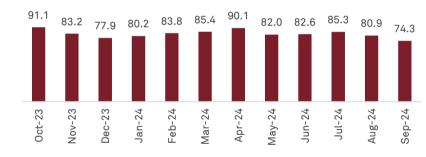
### September at a glance



Source: CRISIL MI&A Research

#### Crude oil prices fell in September

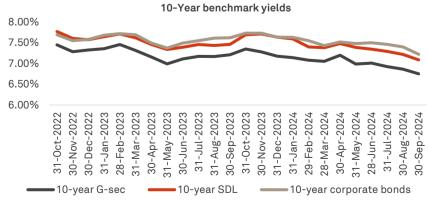
Brent Crude (\$/barrel average)



Brent crude prices decreased to ~\$74 per barrel on average in September, down 6.6% on-month.

Source: CRISIL MI&A Research

#### Benchmark yields ease for SDLs, G-secs and corporate bonds (CBs)

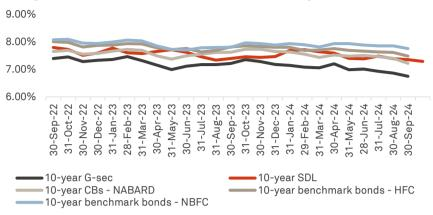


The yield on the 10-year benchmark G-sec closed at 6.75% in September, down 11 bps from the previous month's close. The yield on the 10-year SDL eased 13 bps to 7.09% and that on the 10-year CB (10-year PSU FI) eased 18 bps to 7.22%.

Source: CRISIL MI&A Research



#### 10-year G-sec/SDL/CB benchmark yields trend lower

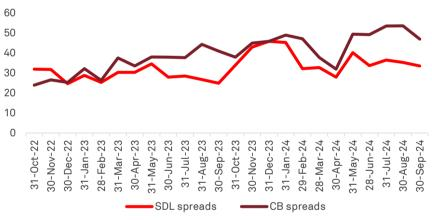


AAA-rated public sector undertaking (PSU) bonds decreased to 7.22% in September from 7.40% in August. Yields for housing finance companies also declined, closing at 7.48% against the previous month's close of 7.61%. Yields for AAA-rated non-bank financial companies (NBFC) closed at 7.75%, lower than the previous month's close of 7.85%.

Yields on 10-year benchmark

Source: CRISIL MI&A Research

#### CB and SDL spreads over 10-year benchmark G-secs hold steady



Source: CRISIL MI&A Research

The spread on the 10-year benchmark SDL over the 10-year benchmark G-sec closed at 33 bps in September, down 1.81 bps from the previous month's close. Meanwhile, the spread on the 10-year AAA-rated public sector CB closed at 47 bps, down 6,65 bps from the previous month's close. The 12-month average spreads on the 10-year benchmark SDL and CB over the 10-year benchmark G-sec were ~37 bps and ~46 bps, respectively.

#### UST yields dive



10 bps from the previous month's close. As a result, the monthly spread between the domestic benchmark 10-year G-sec and the 10-year UST yields widened to 307 bps.

Yields ended at 2.94%, down

The 10-year UST yields

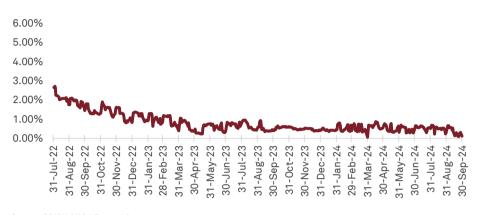
dropped sharply after the

FOMC rate cut of 50bps.

Source: CRISIL MI&A Research



#### Term premium between 10-year benchmark G-sec and TREPS narrows



The average spread between the 10-year benchmark G-sec yield and the tri-party repo (TREPS) decreased to ~37 bps in September from ~50 bps in the previous month. The 12-month average spread was ~51 bps.

Source: CRISIL MI&A Research

#### Systemic liquidity reduces



The average systemic liquidity surplus was ~Rs 0.98 lakh crore in September, compared with ~Rs 1.48 lakh crore in August. The average liquidity over the past 12 months was Rs 0.36 lakh crore.

#### Benchmark spreads over G-secs

Spreads over G-sec*				
Rating category	Date	PSUs / Corporates	NBFCs	Housing finance companies
AAA	31-Aug-24	0.60%	1.04%	0.85%
	30-Sep-24	0.58%	1.03%	0.84%
AA+	31-Aug-24	0.98%	1.55%	1.44%
	30-Sep-24	0.93%	1.52%	1.53%
AA	31-Aug-24	1.16%	2.55%	2.02%
	30-Sep-24	1.18%	2.28%	1.98%
AA-	31-Aug-24	2.17%	3.51%	2.79%
	30-Sep-24	2.10%	3.28%	2.84%

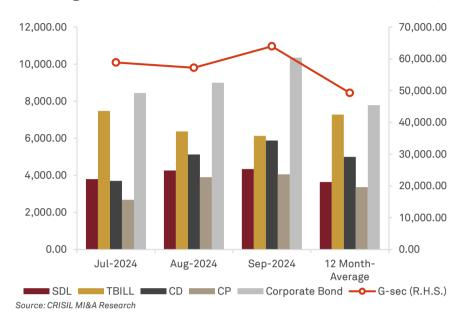
<sup>\*</sup>Spreads are for 5-year securities over the annualised G-sec yield; selection of representative issuers has been re-evaluated as per the periodic review

Source: CRISIL MI&A Research

<sup>\*</sup>Net liquidity is calculated as repo + marginal standing facility + standing liquidity facility - reverse repo Source: CRISIL MI&A Research

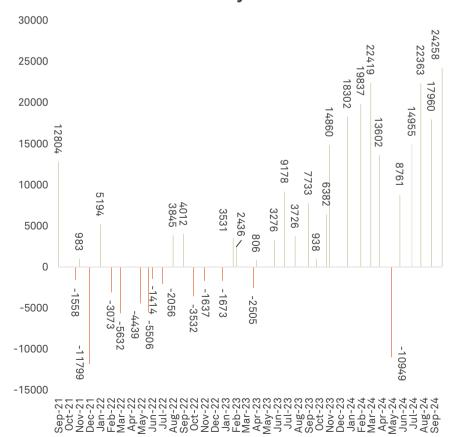


#### Trading volume increases across securities, except T-bills



In September, trading volume of G-secs increased 11.84% on-month, while that of SDLs increased 1.75%. Trading volume of T-bills declined 3.72%, while that of certificates of deposit (CDs), commercial papers (CPs) and CBs increased 14.56%, 3.90% and 15.11%, respectively.

#### FPIs continue to be net buyers



FPI inflows stood at Rs 24258 crore in September. The positive outlook for Indian bonds is bolstered by the country's consistent economic performance.

Source: CRISIL M&IA Research



### Rating upgrades and downgrades in September 2024

Upgrades		
Issuer name	Old rating as per CRISIL	New rating
Clix Capital Services Pvt. Ltd.	CARE A	CARE A+
EarlySalary Services Pvt. Ltd.	CARE BBB+	CARE A-
IDBI Bank Ltd.	CARE AA-	CARE AA
Indigo	[ICRA]AA+(SO)	[ICRA]AAA(SO)
Muthoot Fincorp Ltd.	CRISIL A	CRISIL A+
Namdev Finvest Pvt. Ltd.	CARE BBB	CARE BBB+
Sarvagram Fincare Pvt. Ltd.	CRISIL BBB-	CRISIL BBB
The Jammu & Kashmir Bank Ltd.	CARE A+	CARE AA-
Union Bank of India(Basel III Tier II)	BWR AA+	BWR AAA
Union Bank of India(Basel III AT-1)	BWR AA	BWR AA+
Whispering Heights Real Estate Pvt. Ltd.	CARE BBB	CARE BBB+
Yes Bank Ltd.	CARE A	CARE A+

Downgrades		
Issuer name	Old rating	New rating
Ashv Finance Ltd.	IND BBB	IND BBB-
Bandhan Bank Ltd.	[ICRA]AA	[ICRA]AA-
Goswami Infratech Pvt. Ltd.	CARE BB	CARE BB-
Inbrew Beverages Pvt. Ltd.	IVR BB	IVR BB-
Joyville Shapoorji Housing Pvt. Ltd.	CARE BBB+	CARE BBB
Mahanagar Telephone Nigam Ltd.	CARE AAA(CE)	CARE AA+(CE)
Sterlite Technologies Ltd.	CRISIL AA	CRISIL AA-

Research 10

#### About CRISIL Limited

CRISIL is a leading, agile and innovative global analytics company driven by its mission of making markets function better.

It is India's foremost provider of ratings, data, research, analytics and solutions with a strong track record of growth, culture of innovation, and global footprint.

It has delivered independent opinions, actionable insights, and efficient solutions to over 100,000 customers through businesses that operate from India, the US, the UK, Argentina, Poland, China, Hong Kong, UAE and Singapore.

It is majority owned by S&P Global Inc, a leading provider of transparent and independent ratings, benchmarks, analytics and data to the capital and commodity markets worldwide.

#### About Regulated Research provided by CRISIL Limited

CRISIL is registered as a Research Analyst with SEBI (Registration No INH000007854), herein referred to as "CRISIL Research". We provide insights, opinion, analysis, and data on the Indian economy, industry, capital markets, and companies.

We are the largest valuation agency for fixed income securities, and a prominent debt and hybrid index provider in India. We publish rankings for mutual fund schemes, and provide granular portfolio analysis services for asset managers, financial intermediaries, retirement funds and institutional investors.

Our data and analytics platforms - Alphatrax and Quantix - enable our clients to assess Industry and Company level risks based on CRISIL's proprietary models.

CRISIL ESG Scores help benchmark companies based on their inherent ESG risk using public domain information and a proprietary framework.

Our Company reports (that combine select financial and non-financial data, analytics from our proprietary risk models, and commentary on company's financial performance) are used by commercial banks, financial institutions, and non-banking finance companies as part of their credit/ risk management process.

Our SME Gradings, used by lenders, assess creditworthiness of SME enterprises relative to the peers leveraging our proprietary grading model. The framework includes assessment of entity-level financial and operating performance, as well as industry-level drivers.

#### **CRISIL Privacy Statement**

CRISIL respects your privacy. We may use your contact information, such as your name, address, and email id to fulfil your request and service your account and to provide you with additional information from CRISIL. For further information on CRISIL's privacy policy please visit www.crisil.com/privacy.

#### **Analyst Disclosure**

Members of the team (including their relatives) involved in the preparation of this report and whose names are published as part of this report hereby affirm that there exists no conflict of interest (including any financial interest or actual/ beneficial ownership of 1% or more of the securities of the subject companies) that can bias the output of the Report. Further, neither the members have served as officers, directors, or employees of the companies analyzed in the report in the last 6 months nor have they engaged in market making activities for the subject companies.

#### Terms and Conditions

This Report is based on data publicly available or from sources considered reliable. CRISIL Research does not represent that the Report is accurate or complete and hence, it should not be relied upon as such. Opinions expressed herein are our current opinions as on the date of this report. Nothing in this report constitutes investment, legal, accounting or tax advice or any solicitation, whatsoever. The subscriber/ user assumes the entire risk of any use made of this data/report. CRISIL especially states that, it has no financial liability whatsoever, to the subscribers/users of this report.

This Report is additionally subject to your contractual terms with CRISIL.

The report is for use within the jurisdiction of India only. Nothing in this report is to be construed as CRISIL providing, or intending to provide, any services in other jurisdictions where CRISIL does not have the necessary permissions and/or registration to carry out its business activities. The user will be solely responsible for ensuring compliance for use of the report, or part thereof, outside India.

CRISIL Limited operates independently of, and does not have access to information obtained by CRISIL Ratings Limited, which may, in their regular operations, obtain information of a confidential nature. The views expressed in this Report are that of CRISIL Research, and not of CRISIL Ratings Limited.

#### Company Disclosure

- 1. CRISÍL Research or its associates do not provide investment banking or merchant banking or brokerage or market making services.
- 2. CRISIL Research encourages independence in research report preparation and strives to minimise conflict in preparation of research reports through strong governance architecture comprising of policies, procedures, and disclosures.
- 3. CRISIL Research prohibits its analysts, persons reporting to analysts, and their relatives from having any financial interest in the securities or derivatives of companies that the analysts cover.
- 4. CRISIL Research or its associates collectively may own 1% or more of the equity securities of the Company mentioned in the report as of the last day of the month preceding the publication of the research report.
- 5. CRISIL Research or its associates may have financial interest in the form of holdings in the subject company mentioned in this report.
- 6. CRISIL receives compensation from the company mentioned in the report or third party in connection with preparation of the research report.
- 7. As a provider of ratings, grading, data, research, analytics and solutions, infrastructure advisory, and benchmarking services, CRISIL or its associates are likely to have commercial transactions with the company and may receive compensation for the services provided.
- 8. CRISIL Research or its associates do not have any other material conflict of interest at the time of publication of the report.

Argentina | Australia | China | Colombia | Hong Kong | India | Japan | Poland | Singapore | Switzerland | UAE | UK | USA CRISIL Limited: CRISIL House, Central Avenue, Hiranandani Business Park, Powai, Mumbai – 400076. India

9. No material disciplinary action has been taken against CRISIL Research or its analysts by any Regulatory Authority impacting Research Analyst activities.







Phone: + 91 22 3342 3000 | Fax: + 91 22 3342 3001 | www.crisil.com

